

Benefits of the Urban Forest and Caring for Urban Trees





Image Source: DiGiacomo Gro

Presented by:

Brian Voelker, CA, CLI - E Sciences









Tree Benefits



II. New Trees (selecting and installing)

III. Care for Existing Trees (pruning for resiliency)









I. Tree Benefits



Human Health

Ecosystem Services
 and Financial Benefits

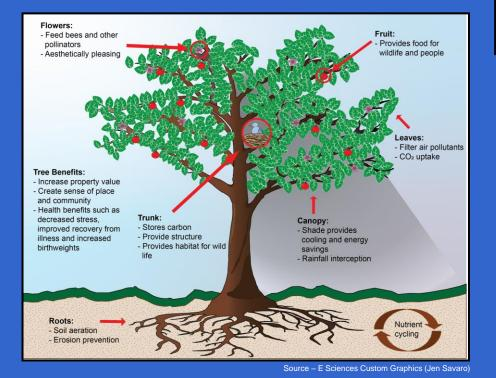




Image Source: University of Oxford



Image Source: ResearchGate







I. Tree Benefits – Human Health







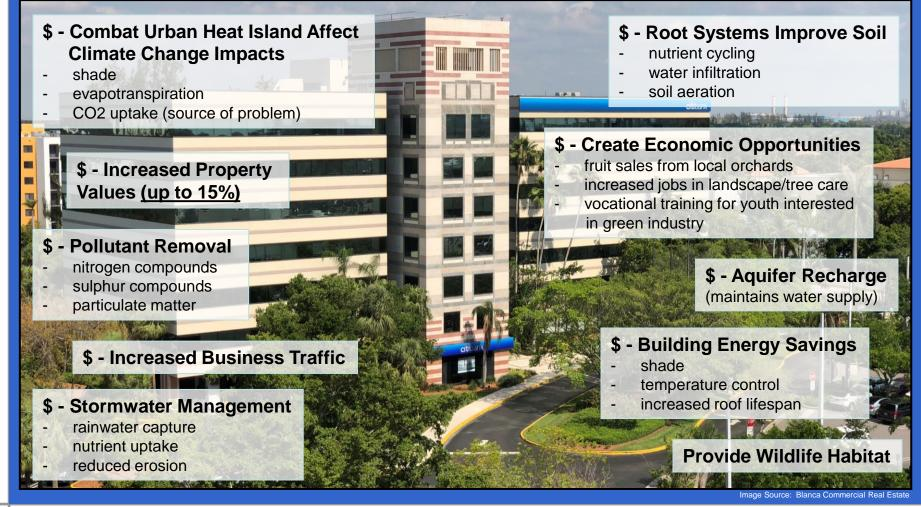




I. Tree Benefits – Ecosystem Services and Financial Benefits



Sciences







I. Tree Benefits – Summary



- Trees provide many vital benefits
- Tree benefits <u>improve</u> with age
- Need to properly install and care for trees to maximize lifespans









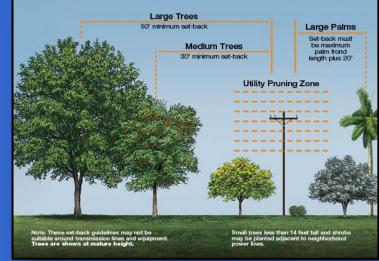
II. New Trees (selecting - installing)

- Species Selection
- Quality of Material
- Tree Size, Location
- Installation Guidelines









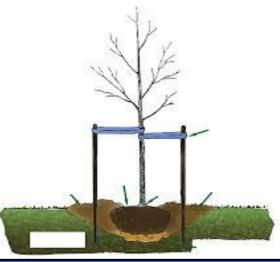


Image Source: FPL

Image Source: TreesAreGood





DORAL



II. New Trees – Species Selection

Dahoon holly

Live oak





Image Source: naplesnews.com

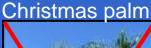




Image Source: technupower.com



- Native vs. Non-Native
- Wind, Drought Tolerance
- Hardwoods vs. Palms



Image Source: commons.Wikimedia.org



Image Source: south-florida-plant-guide



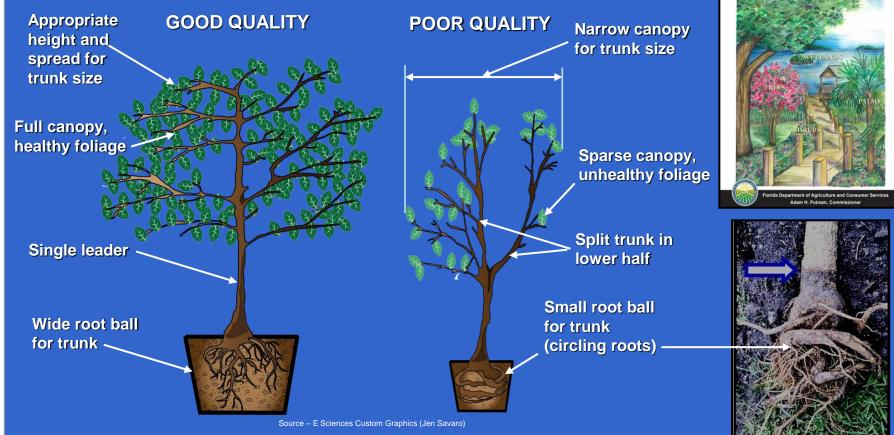


II. New Trees – Quality of Material



Florida Grades and Standards for Nursery Plants 2015

FL Grades and Standards (FDACS)



"Grades and Standards" document provides guidance to select quality trees





II. New Trees – Tree Size, Location



- Evaluate Planting Location
 - Clearance from structure
 - Space for canopy, roots
 - Avoid overhead utilities
 - Avoid belowground utilities
 - "Right Tree, Right Place"



mage Source: Laidback Gardener




Image Source: The Natural History Log





Image Source: gibneyCE.com





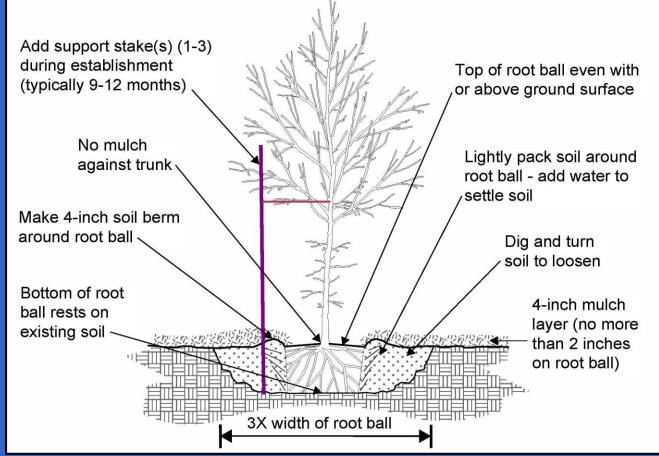


DORAL












Base Image Source: UF-IFAS (modified text)

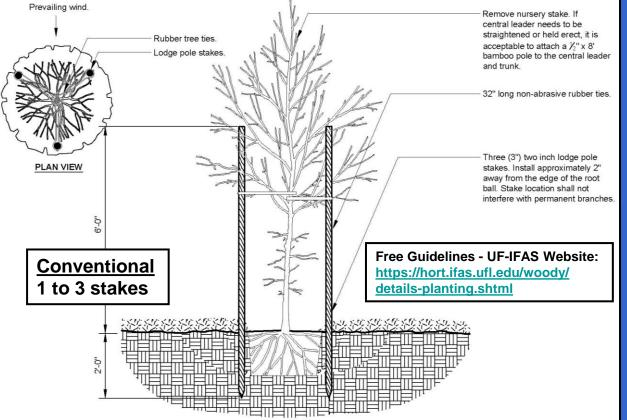








- Tree Support
 Staking up to on
- Staking <u>up to one year</u>

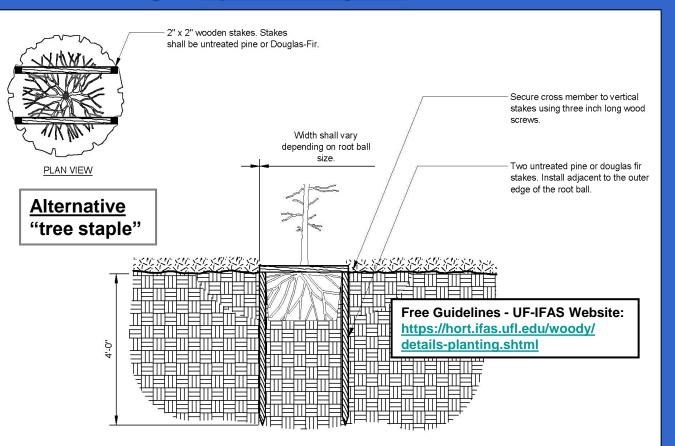








- **Tree Support**
 - Staking <u>up to one year</u>









Watering

• Most vital ingredient to success!

Size of Tree	Watering for Vitality
< 2-inch trunk diameter	Daily for two weeks Every other day for two months Weekly until established
2 - 4-inch trunk diameter	Daily for one month Every other day for three months Weekly until established
> 4-inch trunk diameter	Daily for six weeks Every other day for five months Weekly until established

Table notes:

- 1. Apply two to three gallons per inch trunk diameter to the root ball surface.
- 2. Establishment takes three months per inch trunk caliper.

Source: Florida Grades and Standards for Nursery Plants (2015)







Image Source: Video Blocks







Remove Dead or Hazardous Trees

- Extended defoliation (not seasonal)
- Major canopy loss (limb loss)
- Major trunk damage with decay
- Major root damage (close to tree)
- If unsure, consult an ISA Arborist











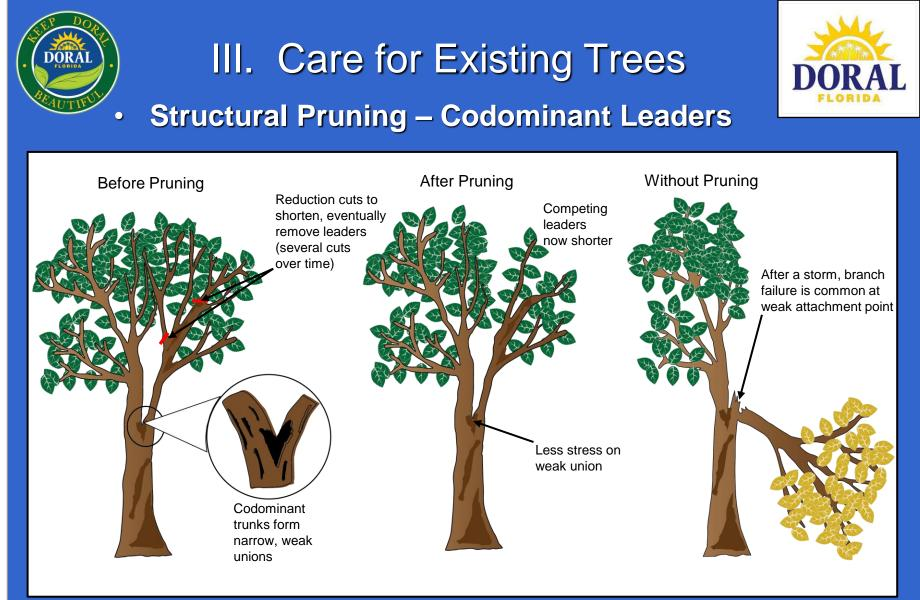








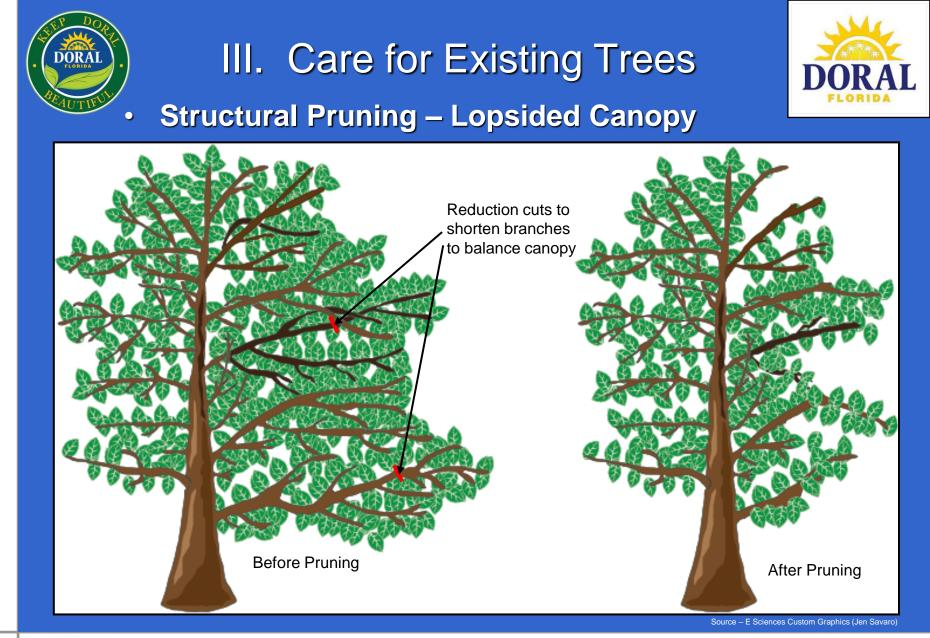




Source - E Sciences Custom Graphics (Jen Savaro)







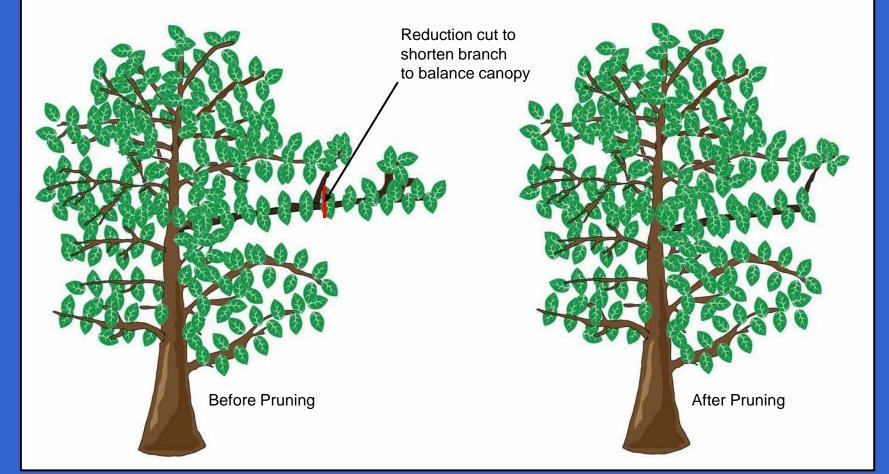
TREE CITY USA





III. Care for Existing Trees Structural Pruning – Overextended Limb





Source - E Sciences Custom Graphics (Jen Savaro)



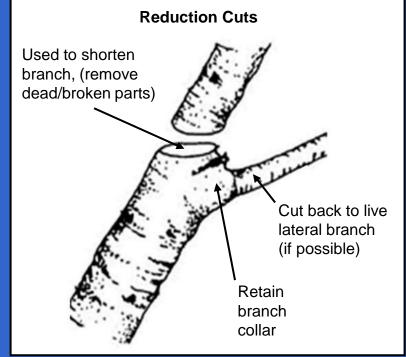


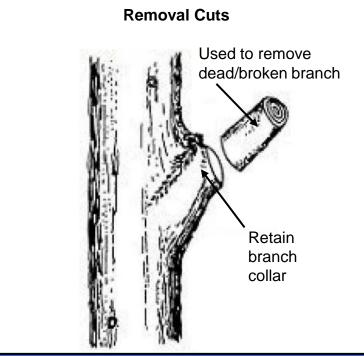


Proper Pruning Cuts



- Reduction cut shorten back to lateral branch
- Removal cut cut back to trunk
- No flush cuts always retain branch collar





Base Image Source: UF-IFAS (modified text)

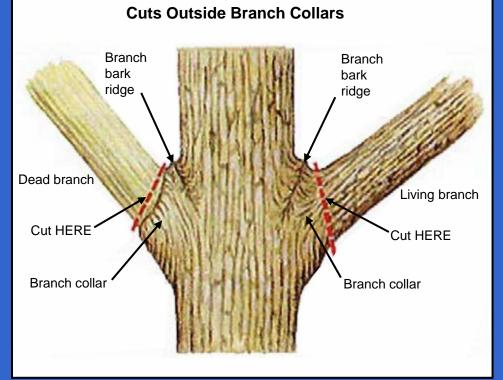


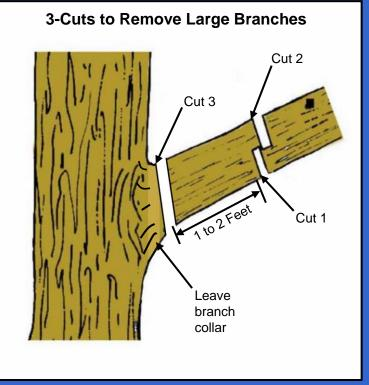






- Proper Pruning Cuts
 - Close up of branch collars
 - Use 3-cuts to remove branches 4" or larger







Base Image Source: PlantsGalore.com (modified text)







- **Options for Tree Pruning**
 - Performed by ISA Certified Arborist
 - Performed by non-arborist with proper guidance
 - All work should be done properly, safely







Image Source: acerlandscapeservices.com

Image Source: Affordable Tree Service





